

E9W591-

base number

Finish Options Lens Options

1.To build a product code in our configurator select the specify button on the base model # product page

2. To build a manual product code on this datasheet choose from the options listed below in blue font and add the suffix to the base model #

GENERAL

Series: Mini Corniche	
Brand: Platek	
Division: Exterior	
Mounting Type: Surface	
Mounting Location: Wall	
Subcategory: Wallwash	


Mounting Type: Surface
Mounting Location: Wall
Subcategory: Wallwash
PHYSICAL
Shape: Rectangle
Length (mm): 100
Length (in): 3 15/16
Width (mm): 32
Width (in): 1 1/4
Height (mm): 32
Height (in): 1 1/4
Extension (mm): 55
Extension (in): $2\frac{3}{16}$
Light Distribution: Adjustable / Direct
Weight (kg): 1.2
Weight (lbs): 2.6
Screws: A4 stainless steel
Diffuser: Clear tempered glass
Gasket: Gore-Tex valve to prevent condensation inside the fitting.
Fixture Finish: BLK / WHI / GRY / COR / ANT / BRZ
Fixture Material: Extruded Aluminum
ELECTRICAL
Lamp Type: LED

Titter e Materiali Excluded Mariniani
ELECTRICAL
Lamp Type: LED
Total Output Wattage (W): 6
Dimming: Bluetooth technology or DMX
Control Gear: DMX
Driver Included: No
Driver Location: Remote
Driver Type: Constant Current - Universal
Driver Class: Class 2
Input Voltage (V): 120 - 277
Constant Current (MA): 500
LED
Number of LEDs: 4
Color Temperature (°K): RGBW
CRI: >80 CRI
Lamp Life (hrs): 60000
Special LEDs offerings: RGBW

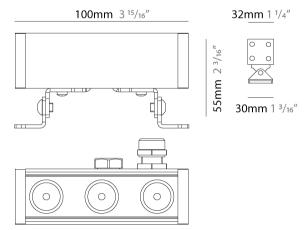
OPTICAL

Optic°: 26 / 40 / ELL

RATINGS AND CERTIFICATIONS
Certified By: Certified for North American Standards
IP rating: IP65
IK Rating: IK07
Bug Rating: B1 U0 G0





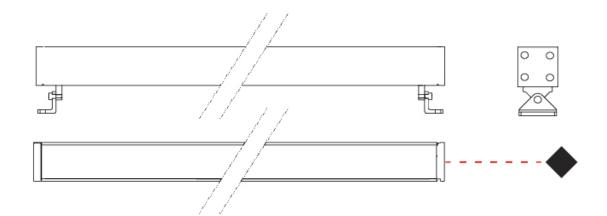






E9W591-

PROJECT	
ТҮРЕ	
SPECIFIER	
QUANTITY	
DATE	







E9W592-

base number

Finish Options Lens Options

1.To build a product code in our configurator select the specify button on the base model # product page

2. To build a manual product code on this datasheet choose from the options listed below in blue font and add the suffix to the base model #

GENERAL

Series: Mini Corniche	
Brand: Platek	
Division: Exterior	
Mounting Type: Surface	
Mounting Location: Wall	
Subcategory: Wallwash	

Mounting Location: Wall
Subcategory: Wallwash
PHYSICAL
Shape: Rectangle
Length (mm): 300
Length (in): 11 13/16
Width (mm): 32
Width (in): 1 ¹ / ₄
Extension (mm): 55
Extension (in): 2 ³ / ₁₆
Light Distribution: Adjustable / Direct
Weight (kg): 1.2
Weight (lbs): 2.6
Screws: A4 stainless steel
Diffuser: Clear tempered glass
Gasket: Gore-Tex valve to prevent condensation inside the fitting.
Fixture Finish: BLK / WHI / GRY / COR / ANT / BRZ
Fixture Material: Extruded Aluminum
ELECTRICAL
Lama Time I FD

ELECTRICAL
Lamp Type: LED
Total Output Wattage (W): 11.5
Dimming: Bluetooth technology or DMX
Driver Included: No
Driver Location: Remote
Driver Type: Constant Current - Universal
Driver Class: Class 2
Input Voltage (V): 120 - 277
Constant Current (MA): 500
LED
Number of LEDs: 8
Color Temperature (°K): RGRW

Constant Current (MA): 500
LED
Number of LEDs: 8
Color Temperature (°K): RGBW
CRI: >80 CRI
Lamp Life (hrs): 60000
Special LEDs offerings: RGBW

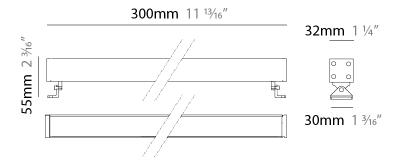
OPTICAL

Optic°: 26 / 40 / ELL

RATINGS AND CERTIFICATIONS
Certified By: Certified for North American Standards
IP rating: IP65
IK Rating: IK07
Bug Rating: B1 U0 G0

PROJECT	
ТҮРЕ	
SPECIFIER	
QUANTITY	
DATE	



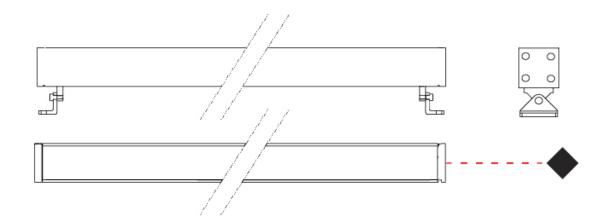






E9W592-

PROJECT	
ТҮРЕ	
SPECIFIER	
QUANTITY	
DATE	







	-		-	-	
_	u	Λ	u		_

base number

Finish
Options

Lens
Options

1.To build a product code in our configurator select the specify button on the base model # product page

2. To build a manual product code on this datasheet choose from the options listed below in blue font and add the suffix to the base model #

GENERAL

Series: Mini Corniche	
Brand: Platek	
Division: Exterior	
Mounting Type: Surface	
Mounting Location: Wall	
Subcategory: Wallwash	

Mounting Type: Surface
Mounting Location: Wall
Subcategory: Wallwash
PHYSICAL
Shape: Rectangle
Length (mm): 600
Length (in): 23 ⁵ / ₈
Width (mm): 32
Width (in): 1 ¹ / ₄
Height (mm): 32
Height (in): 1 1/4
Extension (mm): 55
Extension (in): 2 ³ / ₁₆
Light Distribution: Adjustable / Direct
Weight (kg): 1.8
Weight (lbs): 4.0
Screws: A4 stainless steel
Diffuser: Clear tempered glass
Gasket: Gore-Tex valve to prevent condensation inside the fitting.
Fixture Finish: BLK / WHI / GRY / COR / ANT / BRZ
Fixture Material: Extruded Aluminum
ELECTRICAL

Lamp Type: LED
Total Output Wattage (W): 23
Dimming: Bluetooth technology or DMX
Control Gear: DMX
Driver Included: No
Driver Location: Remote
Driver Type: Constant Current - Universal
Driver Class: Class 2
Input Voltage (V): 120 - 277
Constant Current (MA): 500
LED

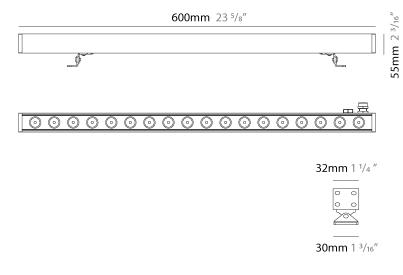
Driver Type: Constant Current - Universal
Driver Class: Class 2
Input Voltage (V): 120 - 277
Constant Current (MA): 500
LED
Number of LEDs: 16
Color Temperature (°K): RGBW
CRI: >80 CRI
Lamp Life (hrs): 60000
Special LEDs offerings: RGBW
OPTICAL
Optic ^o : 26 / 40 / ELL

Optic°: 26 / 40 / ELL

RATINGS AND CERTIFICATIONS		
Certified By: Certified for North American Standards		
IP rating: IP65		
IK Rating: IK07		
Bug Rating: B1 U0 G0		

PROJECT		
TYPE		
SPECIFIER		
QUANTITY		
DATE		



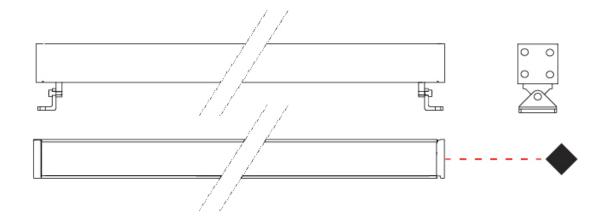






E9W593-

PROJECT		
TYPE		
SPECIFIER		
QUANTITY		
DATE		







EO	w	61	

base number

Fi	nis	sh
0	pti	ons

Options

1.T	o bu	ıild c	a proa	luct c	ode ii	n our	cont	igur	ator.	select	the	specify	/ butt	on c	r
the	bas	ie m	odel #	t prod	luct p	age									

2. To build a manual product code on this datasheet choose from the options listed below in blue font and add the suffix to the base model #

GENERAL

Series: Mini Corniche	
Brand: Platek	
Division: Exterior	
Mounting Type: Surface	
Mounting Location: Wall	
Subcategory: Wallwash	

DIVISION. EXTERIOR
Mounting Type: Surface
Mounting Location: Wall
Subcategory: Wallwash
PHYSICAL
Shape: Rectangle
Length (mm): 900
Length (in): 35 $\frac{7}{16}$
Width (mm): 32
Width (in): 1 ¹ / ₄
Height (mm): 32
Height (in): 1 1/4
Extension (mm): 55
Extension (in): 2 ³ / ₁₆
Light Distribution: Adjustable / Direct
Weight (kg): 2.2
Weight (lbs): 4.8
Screws: A4 stainless steel
Diffuser: Clear tempered glass
Gasket: Gore-Tex valve to prevent condensation inside the fitting.
Fixture Finish: BLK / WHI / GRY / COR / ANT / BRZ
Fixture Material: Extruded Aluminum
ELECTRICAL
Lamn Tyne: LFD

ELECTRICAL
Lamp Type: LED
Total Output Wattage (W): 35
Dimming: Bluetooth technology or DMX
Control Gear: DMX
Driver Included: No
Driver Location: Remote
Driver Type: Constant Current - Universal
Driver Class: Class 2
Input Voltage (V): 120 - 277
Constant Current (MA): 500
LED
Number of LEDs: 24
Color Temperature (°K): RGRW

LED	
Number of LEDs: 24	
Color Temperature (°K): RGBW	
CRI: >80 CRI	
Lamp Life (hrs): 60000	

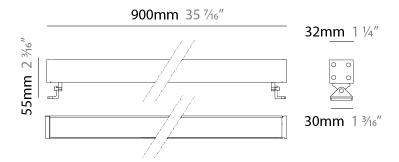
OPTICAL

Optic°: 26 / 40 / ELL

Special LEDs offerings: RGBW

PROJECT	
TYPE	
SPECIFIER	
QUANTITY	
DATE	



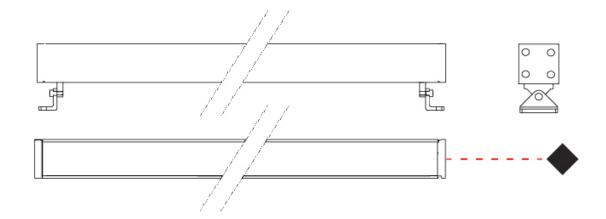






E9W612-

PROJECT	
ТҮРЕ	
SPECIFIER	
QUANTITY	
DATE	







E9W613-

base number

Fi	nis	sh
0	pti	ons

Options

1.To build a product code in our configurator select the specify button on the base model # product page

2. To build a manual product code on this datasheet choose from the options listed below in blue font and add the suffix to the base model #

GENERAL

Series: Mini Corniche	
Brand: Platek	
Division: Exterior	
Mounting Type: Surface	
Mounting Location: Wall	
Subcategory: Wallwash	

mounting Typer out tace
Mounting Location: Wall
Subcategory: Wallwash
PHYSICAL
Shape: Rectangle
Length (mm): 1200
Length (in): 47 1/4
Width (mm): 32
Width (in): 1 1/4
Height (mm): 32
Height (in): 1 1/4
Extension (mm): 55
Extension (in): $2\frac{3}{16}$
Light Distribution: Adjustable / Direct
Weight (kg): 2.5
Weight (lbs): 5.5
Screws: A4 stainless steel
Diffuser: Clear tempered glass
Gasket: Gore-Tex valve to prevent condensation inside the fitting.

ELECTRICAL
Lamp Type: LED
Total Output Wattage (W): 46
Dimming: Bluetooth technology or DMX
Control Gear: DMX
Driver Included: No
Driver Location: Remote
Driver Type: Constant Current - Universal
Driver Class: Class 2
Input Voltage (V): 120 - 277
Constant Current (MA): 500

Fixture Finish: BLK / WHI / GRY / COR / ANT / BRZ Fixture Material: Extruded Aluminum

Constant Current (MA): 500
LED
Number of LEDs: 32
Color Temperature (°K): RGBW
CRI: >80 CRI
Lamp Life (hrs): 60000
Special LEDs offerings: RGBW
OPTICAL

Opticº: 26 / 40 / ELL

RATINGS AND CERTIFICATIONS				
Certified By: Certified for North American Standards				
IP rating: IP65				
IK Rating: IK07				
Bug Rating: B1 U0 G0				

PROJECT			
TYPE			
SPECIFIER			
QUANTITY			
DATE			


1200mm 47 ¹ / ₄ "	
000000000000000000000000000000000000000	0000000
	32mm 1 1/4"
	30mm 1 3/16"





E9W613-

PROJECT	
ТҮРЕ	
SPECIFIER	
QUANTITY	
DATE	







MINI CORNICHE


PROJECT	
ТҮРЕ	
SPECIFIER	
QUANTITY	
DATE	

Fixture Finish













Digital: Not all screens are calibrated the same, and therefore, colors will appear differently between screens. **Physical:** When texture is involved, there will be variations in color, character and tone within a product series and between product families.





MINI CORNICHE

PROJECT		
TYPE		
SPECIFIER		
QUANTITY		
DATE		

LEGEND

				_	
<u></u>	floor-mounted	¥	pivotable	⊛	special LED (upon request) RGB, RGBW, tunable, gold+, meat+, art+, fashion+
7	wall and ceiling: recessed and surface mounted	S	rotating	0	warm dim / natural dimming LED
\uparrow	ceiling-mounted and wall-mounted	X	illuminate tilted	0	rechargeable battery powered
\rightarrow	wall-mounted	T	color of suspension cable	III.	fixture with natural vivid LED (upon request)
Y	omni-directional light distribution	+	length of suspension cable	CRI	color rendering index
Δ	direct light distribution		reflector degree selection	℃ K	color temperature
X	direct/indirect light distribution	s s	super spot	LM	lumen (luminous flux)
Y	indirect light distribution	*	lens	₩	efficacy (lumens per watt)
	asymmetric light distribution	8	lens pack	UGR	Unified Glare Rating (UGR) range from 5-40
X	aura light distribution	0	shine ring	*	marine grade (AISI 316 stainless steel)
R	round wall or ceiling cut-out	0	integrated shine ring with diffuser	30	walk on
\Box	square wall or ceiling cut-out	Ċ	free individual colors 01-29	②	drive on
4	the supplied jig specifies the cutout dimensions	C	individual colors: 00 (free of charge), 01-25 (extra charge)	DSC	Dark Sky Compliance
d *.*	minimum distance (meters) lamp - object	♦	luminaire part to be colored (F1)	Ġ	Americans with Disabilities Act (less than 4" off the wall located between 27"-84" from floor)
$\hat{\pm}$	recessed depth		luminaire part to be colored (F2)		lamp protected against explosion
<u></u>	ceiling thickness in mm		luminaire part to be colored (F3)		blown glass using traditional methods by master glass blower
1	ceiling thickness selection		luminaire part to be colored (F4)	● ⑨	acoustic material
	dimmable DP (phase), DV (0-10V), DD (dali), DS (step-dim)	•	luminaire part to be colored (F5)		protection class I, protection insulation
	included or excluded LED driver/transformer/ control gear	•	color of 3-circuit adaptor		protection class II, protection insulation
8	separately switchable	\odot	indirect diffuser	. .	ETL Certified to UL and CSA Standards
•	sensor	0	direct diffuser	շ (Մ) սո	UL Certified to UL and CSA Standards
	remote control	0	ball-proof (upon request)	(II)	CSA Certified to UL and CSA Standards
9	available upon request	0	accessory	(Z)	Certified for North American Standards

IP RATING

IP20	protected against ingress of solid bodies greater than 12.5mm (finger)
IP33	protected against ingress of solid bodies greater than 2.5mm protected against sprays of water up to 60 degrees from the vertical (rain)
IP40	protected against ingress of solid bodies greater than 1mm (wire) no protection against the ingress of moisture
IP43	protected against ingress of solid bodies greater than 1mm (wire) protected against sprays of water up to 60 degrees from the vertical (rain)
IP44	protected against ingress of solid bodies greater than 1mm (wire) protected against water splashed from all directions
IP54	protected against limited ingress of dust (wet rooms/covered outdoor areas) protected against water splashed from all directions
IP65	protected against ingress of dust protected against jets of water
IP66	protected against ingress of dust protected against powerful jets of water or heavy seas
IP67	protected against ingress of dust protected against immersion of water between 15cm - 1m for 30 minutes
IP68	protected against ingress of dust protected against immersion of water under pressure for long periods

IK RATING

above the surface)

100000	281994000 PA-24598000 DEVENOUS PARTIES O
IK02	protected against 0.2 joules impact (equivalent to 0.25kg mass dropped from 80mm above the surface)
ІКОЗ	protected against 0.35 joules impact (equivalent to 0.25kg mass dropped from 140mm above the surface)
IK04	protected against 0.5 joules impact (equivalent to 0.25kg mass dropped from 200mm above the surface)
IK05	protected against 0.7 joules impact (equivalent to 0.25kg mass dropped from 280mm above the surface)
1K06	protected against 1 joules impact (equivalent to 0.25kg mass dropped from 400mm above the surface)
IK07	protected against 2 joules impact (equivalent to 0.5kg mass dropped from 400mm above the surface)
IK08	protected against 5 joules impact (equivalent to 1.7kg mass dropped from 300mm above the surface)
IK09)	protected against 10 joules impact (equivalent to 5.0kg mass dropped from 200mm above the surface)

protected against 20 joules impact (equivalent to 5.0kg mass dropped from 400mm above the surface)

protected against 0.14 joules impact (equivalent to 0.25kg mass dropped from 56mm